12 .47



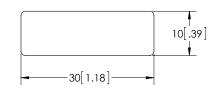
## **FEATURES**

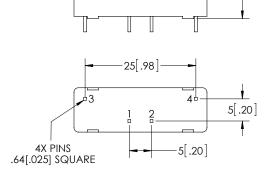
- > RF efficient design offers high power handling in a small package
- > Coil choices of 5, 12 or 24Vdc accommodate virtually any drive circuit
- > Can be mounted in any position, any axis
- > Vacuum dielectric provides low and stable contact resistance

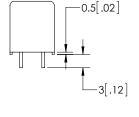
## **PRODUCT SPECIFICATIONS**

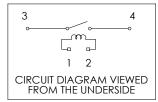
Contact & Relay Ratings	Units	GR4ETA	
Contact Form		Α	
Contact Arrangement		SPST-NO	
Contact Material		Rhodium	
Dielectric		Vacuum	
Voltage, Operating Max	kV Peak	4	
Current, Continuous Carry Max - not switching	Amps	5*	
Resistance, Contact Max	ohms	0.03	
Capacitance			
Across Open Contacts	pF	<0.1	
Closed Contacts to Ground	pF	<0.1	
Operate Time*	ms	1	
Release Time*	ms	1	
Life, Mechanical	cycles	10 million	
Weight, Nominal	g (oz)	5 (0.18)	
Vibration, Operating, Sine ((10-2000 Hz Peak)	G's	30	
Shock, Operating, 1/2 Sine11ms (Peak)	G's	100	
Temperature Ambient Operating			
Operating	°C	-40 to +85	
Storage	°C	-40 to +110	

<sup>\*</sup>Operation and release times are with external diode suppression, @ 25°C









## **PART NUMBER SYSTEM**

GR4ETA	3	3	5
Coil Voltage	1 = 5 Vdc 2 = 12 Vdc 3 = 24 Vdc		
<b>High Voltage Connections</b>		<b>3</b> = PCB Pins	
Mounting			<b>5</b> = PC Board

## **COIL RATINGS**

Nominal, Volts dc	5	12	24
Pick-up, Volts dc, Max.	4	9.6	19
Drop-Out, Volts dc	1	2	4
Coil Resistance (Ohms ±10%)	120	750	2000