







Data Sheet P4055 Pressure Transducer



Main Features

Pressure Ranges	0 to 3 up to 0 to 300 PSI
Electrical Connection	Packard Electric Metri-Pack 150 Series
Pressure Connection	1/4-18 NPT (external), 1/8-27 NPT (external) - for more options see how to order
Housing Material	Brass
Output Signal	0.5 - 4.5 VDC

Attributes

- Small Size
- Absolute, Gage or Sealed Gage Pressure References
- Packard Metri-Pack 150 Electrical Connector Standard
- 0.5 to 4.5 Vdc Output
- High Vibration Tolerance
- Superior EMI/RFI Performance
- Available with NPT, G1/4, M10, & M12 Pressure Ports
- Temperature Compensated
- RoHS Compliant

Typical Applications

- Pumps & Compressors
- Process Controls
- Filter Restriction
- Oil and Fuel Pressures
- Water Management
- Level Measurement
- Test & Monitoring Equipment

Description

The P4055 Pressure Transducer incorporate a back-side PRT configuration that is compatible with many types of liquid and gaseous media. This flexible product family can be supplied with a built in Metri-Pack 150 electrical connector. The small sensor size is ideal for high volume applications. Pressure ranges may be customized for OEM applications. The P4055 is specified with pressure ranges measured in PSI.



Technical Specifications

Pressure Ranges

from 0 to	PSI	3	5	15	30	50	75	100	150	200	300
Proof pressure	PSI	6	10	30	60	10	150	200	300	300	450
Burst pressure	PSI	9	15	45	90	150	225	300	450	400	600

Physical

Operating Life Cycle	min. 10 million full pressure cycles over the full range
Vibration Resistance	10 G's peak to peak sinusoidal, from 20 to 2000 Hz
Shock Resistance	75 G's ½ sine wave
Drop Test	1m onto concrete surface
Weight	≤ 50 grams
Ingress Protection	IP67
Operating Temperature	-40°C to + 125°C
Environmental Temperature	-40°C to + 125°C
Storage Temperature	-40°C to + 125°C
Media	All class II fluids and gases compatible with brass and fluorosilicone

Performance

Total error band 1 +/-2% of span (-20 \leq T \leq 100° C) +/-3% of span (T $<$ -20° C,T $<$ 100° C)	
--	--

^{1.} Including accuracy, calibration, temperature, non-linearity, hysteresis, non-repeatability, error

Electrical

Output Signal	0.54.5 VDC ratiometric
Operating Supply Signal	5 VDC ± 5%
Power Consumption	≤ 25 mW
Overvoltage Protection	16 VDC
Short-circuit Proofness	Yes *2
Insulation Voltage	500 VDC
Reverse Polarity Protection	Yes *3
Impedance	Min load 25 k Ω
Response Time	\leq 10 ms max. to 63% of full scale pressure with step change on input

^{2.} for min. 3 intervals at 5 minutes each

Approvals & Certificates

CE Compliance	Pressure equipment directive 97/23/EC EMC directive 2004/108/EEC, EN 61 326 Emission (Group 1, Class B) and Immunity (industrial locations), EMI, ESD protected
ROHS	2002/95/EC RoHS Directive

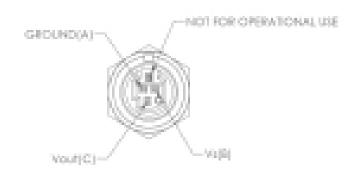
^{3.} for min. 10 seconds on assigned pins

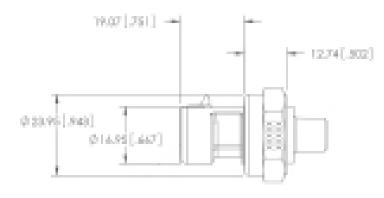
Dimensions

Pressure Sensor with Electrical Connection

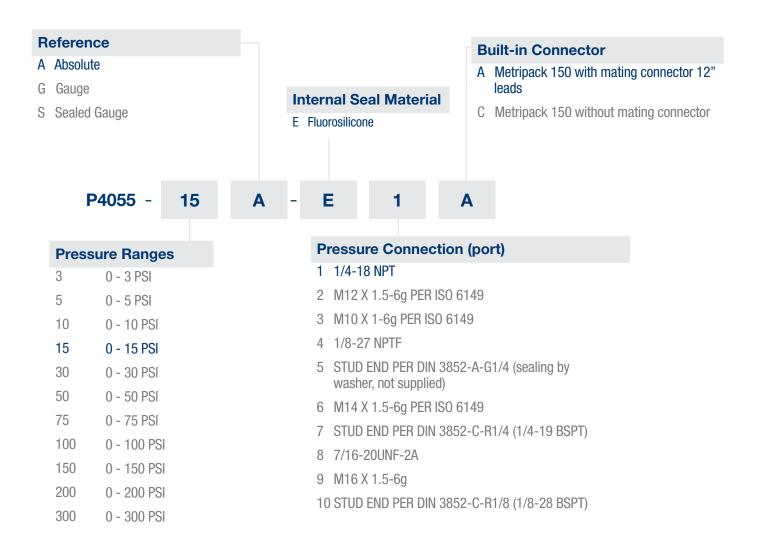
Dimensions in mm [Inch]

Packard (metri-pack 150) Pin Call Outs					
Output	Pin A	Pin B	Pin C		
0.5-4.5VDC ratiometric	GND	Vsup	Vout		





How to Order



Example:

P4055-15A-E1A

Description:

P4055 Pressure Sensor, 0 – 15 PSI Absolute, Fluorosolicone, Internal Seal, 1/4-18 NPT, Pressure Connection with Packard, Metri-Pack 150 Built-in Connector

Before installation and operation, ensure that the appropriate pressure sensor has been selected in terms of pressure range, design and specific measuring conditions. Non-compliance can result in serious injury and/or damage to the equipment.



Warning: The product information contained in this catalogue is given purely as information and does not constitute a representation, warranty or any form of contractual commitment. Kavlico reserve the right to modify their products without notice. It is imperative that we should be consulted over any particular use or application of our products and it is the responsibility of the buyer to establish, particularly through all the appropriate tests, that the product is suitable for the use or application. Under no circumstances will our warranty apply, nor shall we be held responsible for any application (such as any modification, addition, deletion, use in conjunction with other electrical or electronic components, circuits or assemblies, or any other unsuitable material or substance) which has not been expressly agreed by us prior to the sale of our products.

5





Sales Offices Worldwide

Americas

Brazil Mexico USA

Europe

England France Germany

Italy

Netherlands

Spain Sweden Russia

Asia Pacific

China India Japan

South Korea

Main Contact

Sensata Germany GmbH Potsdamer Strasse 14, 32423 Minden

Tel: +49 571 3859-0 Fax: +49 571 3859-119

www.kavlico.com www.sensata.com

Your local sales contact:

© 2016 Kavlico, a brand of Sensata Technologies. All rights reserved.

Kavlico's General Terms & Conditions apply and can be found on our website.

